





Configurations: Entrance Doors

Stellar Doors™ offer a premium range of standard & Thermally Broken entrance doors.

Our range of Entrance Doors are stylish in design whilst still practical and robust. There is a solution for you whether your choice be influenced by durability, lighting or appearance.

The majority of our aluminium doors have a thermal break option available, this is identified with the letters 'TB' in the code under each pictured door.

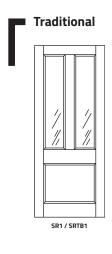
Our core range has 17 key door styles, please also note that doors can have the glass or flat panels moved to suit individual needs.

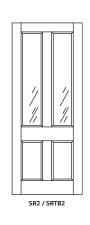
Speak to your local Altus Window Systems Fabricator to discuss fully customized options or see below for our standard range.

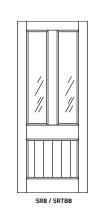


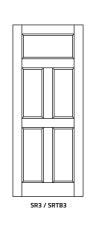
Standard Aluminium **Entrance Door** Configurations






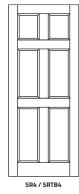


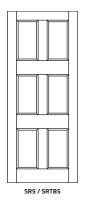


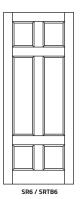


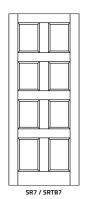
















Tongue & Groove - Frameless

